

# 22-23 Climate Survey for Students

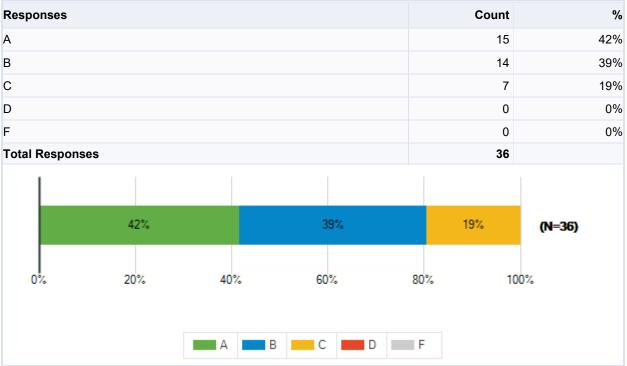
Survey Results

**Austin Elementary** 

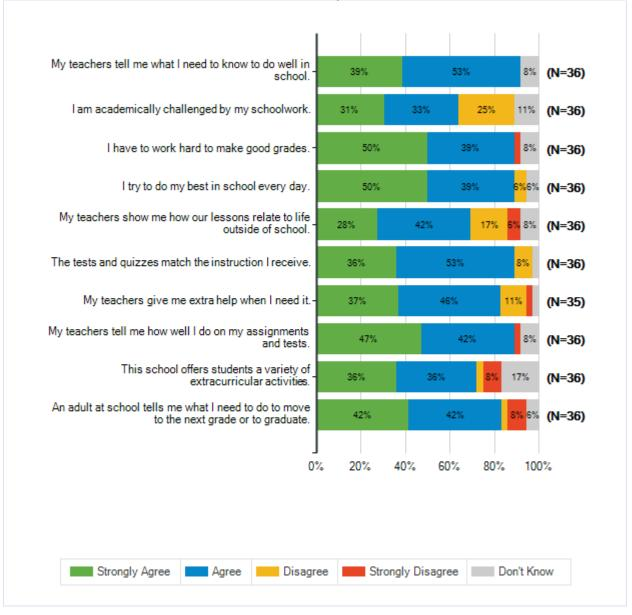
Lamar Consolidated ISD February 1 - March 21, 2023



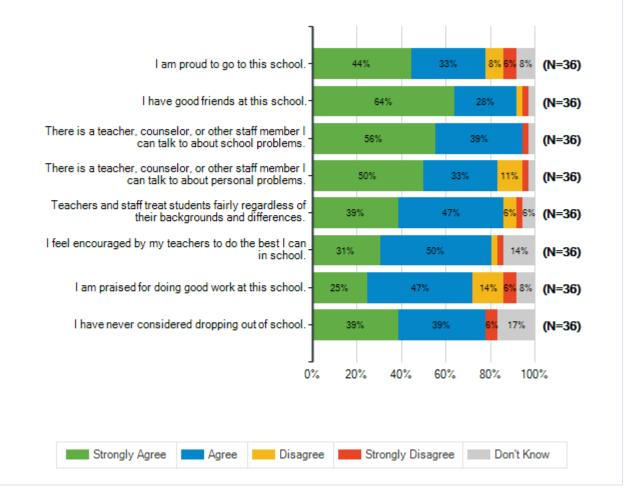
Students receive grades of A, B, C, D or F to report the quality of their work. What grade would you give the overall quality of the education at your school? On this scale, A represents outstanding, C is average and F is failing.



|     |  | Strongly<br>Agree | Agree | Disagree | Strongly<br>Disagree | Don't Know | Total<br>Responses |
|-----|--|-------------------|-------|----------|----------------------|------------|--------------------|
|     | My teachers tell me what I                                     | 14                | 19    | 0        | 0                    | 3          |                    |
| a)  | need to know to do well in school.                             | 39%               | 53%   | 0%       | 0%                   | 8%         | 36                 |
|     | I am academically challenged                                   | 11                | 12    | 9        | 0                    | 4          |                    |
| b)  | by my schoolwork.  | 31%               | 33%   | 25%      | 0%                   | 11%        | 36                 |
|     | I have to work hard to make                                    | 18                | 14    | 0        | 1                    | 3          |                    |
| c)  | I have to work hard to make good grades.                       | 50%               | 39%   | 0%       | 3%                   | 8%         | 36                 |
|     |  | 18                | 14    | 2        | 0                    | 2          |                    |
| d)  | I try to do my best in school<br>every day.                    | 50%               | 39%   | 6%       | 0%                   | 6%         | 36                 |
|     | My teachers show me how  | 10                | 15    | 6        | 2                    | 3          |                    |
| e)  | our lessons relate to life outside of school.                  | 28%               | 42%   | 17%      | 6%                   | 8%         | 36                 |
|     | The tests and quizzes match                                    | 13                | 19    | 3        | 0                    | 1          |                    |
| (f) | the instruction I receive.                                     | 36%               | 53%   | 8%       | 0%                   | 3%         | 36                 |
|     | NA . 4   | 13                | 16    | 4        | 1                    | 1          |                    |
| g)  | My teachers give me extra<br>help when I need it.              | 37%               | 46%   | 11%      | 3%                   | 3%         | 35                 |
|     | My teachers tell me how well                                   | 17                | 15    | 0        | 1                    | 3          |                    |
| h)  | I do on my assignments and tests.                              | 47%               | 42%   | 0%       | 3%                   | 8%         | 36                 |
|     | This school offers students a                                  | 13                | 13    | 1        | 3                    | 6          |                    |
| (i) | variety of extracurricular activities.                         | 36%               | 36%   | 3%       | 8%                   | 17%        | 36                 |
|     | An adult at school tells me                                    | 15                | 15    | 1        | 3                    | 2          |                    |
| j)  | what I need to do to move to<br>the next grade or to graduate. | 42%               | 42%   | 3%       | 8%                   | 6%         | 36                 |



| &r  | ıbsp   |                   |              |                 |                      |            |                    |
|-----|--|-------------------|--------------|-----------------|----------------------|------------|--------------------|
| Ho  | w strongly do you agree or d                                     | lisagree wit      | h each of th | e following sta | atements?            |            |                    |
|     |  | Strongly<br>Agree | Agree        | Disagree        | Strongly<br>Disagree | Don't Know | Total<br>Responses |
|     | I am proud to go to this   | 16                | 12           | 3               | 2                    | 3          |                    |
| (a) | school.  | 44%               | 33%          | 8%              | 6%                   | 8%         | 36                 |
|     | I have good friends at this                                      | 23                | 10           | 1               | 1                    | 1          |                    |
| (b) | l have good friends at this school.                              | 64%               | 28%          | 3%              | 3%                   | 3%         | 36                 |
|     | There is a teacher, counselor,                                   | 20                | 14           | 0               | 1                    | 1          |                    |
| (c) | or other staff member I can<br>alk to about school problems.     | 56%               | 39%          | 0%              | 3%                   | 3%         | 36                 |
|     | There is a teacher, counselor, or other staff member I can       | 18                | 12           | 4               | 1                    | 1          |                    |
| (d) | talk to about personal problems.                                 | 50%               | 33%          | 11%             | 3%                   | 3%         | 36                 |
|     | Teachers and staff treat   | 14                | 17           | 2               | 1                    | 2          |                    |
| (e) | students fairly regardless of their backgrounds and differences. | 39%               | 47%          | 6%              | 3%                   | 6%         | 36                 |
|     | I feel encouraged by my  | 11                | 18           | 1               | 1                    | 5          |                    |
| (f) | teachers to do the best I can in school.                         | 31%               | 50%          | 3%              | 3%                   | 14%        | 36                 |
|     | I am project for doing good                                      | 9                 | 17           | 5               | 2                    | 3          |                    |
| (g) | I am praised for doing good work at this school.                 | 25%               | 47%          | 14%             | 6%                   | 8%         | 36                 |
|     |  | 14                | 14           | 0               | 2                    | 6          |                    |
| (h) | I have never considered dropping out of school.                  | 39%               | 39%          | 0%              | 6%                   | 17%        | 36                 |

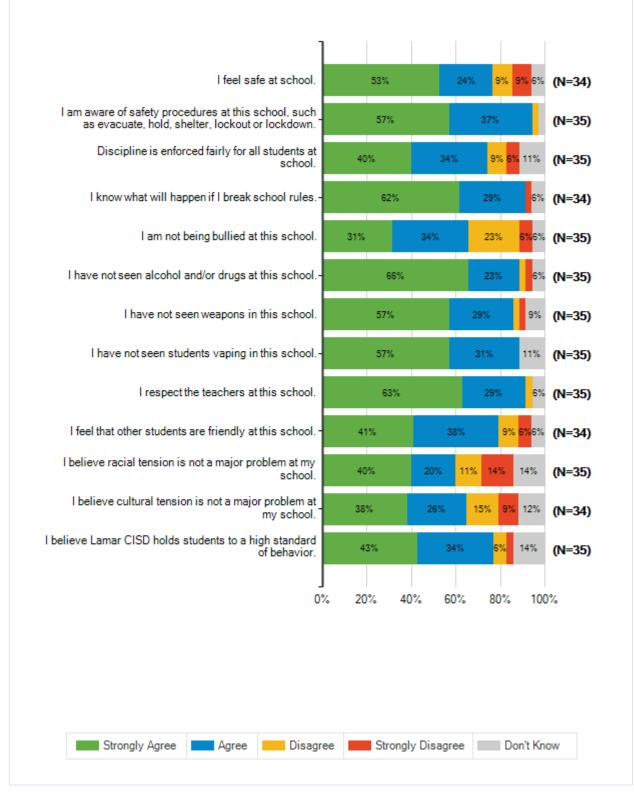


| Цa  | ibsp  | lice area wit     | h acab of the | following of | atomonto?            |            |                   |
|-----|---|-------------------|---------------|--------------|----------------------|------------|-------------------|
| нс  | w strongly do you agree or d  | Strongly<br>Agree | Agree         | Disagree     | Strongly<br>Disagree | Don't Know | Total<br>Response |
|     | I receive support that  | 9                 | 17            | 2            | 3                    | 4          |                   |
| a)  | addresses my individual needs.  | 26%               | 49%           | 6%           | 9%                   | 11%        | 35                |
|     | I receive the support I need to   | 17                | 12            | 2            | 1                    | 4          |                   |
| b)  | prepare for the next grade<br>level/life after high school.             | 47%               | 33%           | 6%           | 3%                   | 11%        | 36                |
|     | My topobor(o) is (are available   | 14                | 16            | 4            | 1                    | 1          |                   |
| c)  | My teacher(s) is/are available when needed.                             | 39%               | 44%           | 11%          | 3%                   | 3%         | 36                |
|     |   | 7                 | 14            | 6            | 3                    | 6          |                   |
| (d) | I adapt to changes easily.  | 19%               | 39%           | 17%          | 8%                   | 17%        | 36                |
|     |   | 7                 | 13            | 5            | 7                    | 4          |                   |
| (e) | I handle frustrations well.   | 19%               | 36%           | 14%          | 19%                  | 11%        | 36                |
|     | I can complete all my   | 7                 | 19            | 5            | 1                    | 4          |                   |
| (f) | assignments in a timely manner.   | 19%               | 53%           | 14%          | 3%                   | 11%        | 36                |
|     | I receive support that addres<br>I receive the support I ne<br>grade le |                   | for the next  | 26%<br>47%   | 49%                  |            | (N=35)<br>(N=36)  |
|     | My teacher(s) is/an   | e available wl    | hen needed    | 39%          | 44%                  | 11%        | (N=36)            |
|     | I   | adapt to char     | nges easily   | 19% 3        | 19% 17%              | 8% 17% (   | (N=36)            |
|     |   | l handle frusti   | rations well  | 19% 36       | 5% 14%               | 19% 11% (  | (N=36)            |
|     | l can complete all my assign  | ments in a tim    | ely manner    | 19%          | 53%                  | 14% 11% (  | N=36)             |
|     |   |                   | ]<br>0%       | 20% 4        | 40% 60%              | 80% 100%   |                   |
|     | Strongly Agree  | Agree             | Disagre       |              | gly Disagree         | Don't Knov |                   |

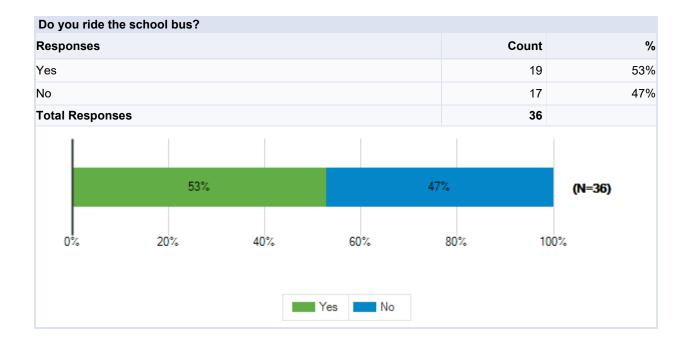
| &n  | bsp  |                   |              |                |                      |            |                    |
|-----|--|-------------------|--------------|----------------|----------------------|------------|--------------------|
| Но  | w strongly do you agree or d   | lisagree with     | n each of th | e following st | atements?            |            |                    |
|     |  | Strongly<br>Agree | Agree        | Disagree       | Strongly<br>Disagree | Don't Know | Total<br>Responses |
|     | A principal, teacher, guidance counselor, or college &                                     | 0                 | 0            | 0              | 0                    | 0          |                    |
| (a) | career facilitator has given<br>me advice on how to apply<br>for scholarships.             | 0%                | 0%           | 0%             | 0%                   | 0%         | 0                  |
| A   | A principal, teacher, guidance<br>counselor, or college &<br>career facilitator has given  | 0                 | 0            | 0              | 0                    | 0          |                    |
| b)  |  | 0%                | 0%           | 0%             | 0%                   | 0%         | 0                  |
|     | A principal, teacher, guidance counselor, or college &                                     | 0                 | 0            | 0              | 0                    | 0          |                    |
| (c) | career facilitator has explored<br>post-high school career and<br>education paths with me. | 0%                | 0%           | 0%             | 0%                   | 0%         | 0                  |
|     | т  | nere were r       | o respon     | ses to this q  | uestion.             |            |                    |
|     |  | lere were i       | lo respons   | ses to this q  | uestion.             |            |                    |

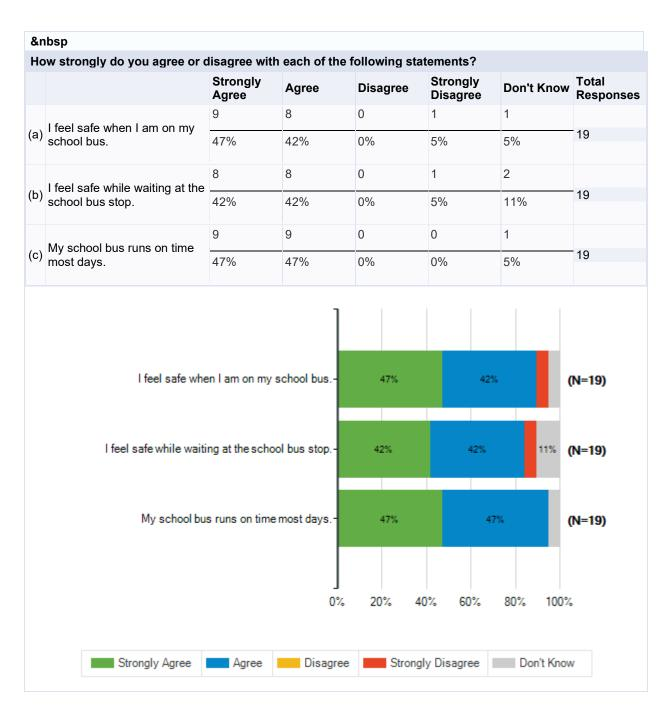
|     | w strongly do you agree or d                                       | lisagree wit                    | h each of the               | e following sta | tements?             |                          |                   |
|-----|--|---------------------------------|-----------------------------|-----------------|----------------------|--------------------------|-------------------|
|     |  | Strongly<br>Agree               | Agree                       | Disagree        | Strongly<br>Disagree | Don't Know               | Total<br>Response |
|     | Maximum to / manuficiano, poly mos                                 | 24                              | 9                           | 0               | 2                    | 1                        |                   |
| a)  | My parents/guardians ask me<br>about my day at school.             | 67%                             | 25%                         | 0%              | 6%                   | 3%                       | 36                |
|     | My parents/guardians   | 10                              | 18                          | 2               | 4                    | 2                        |                   |
| b)  | participate in school activities with me.                          | 28%                             | 50%                         | 6%              | 11%                  | 6%                       | 36                |
|     | My parents/guardians   | 19                              | 14                          | 0               | 0                    | 3                        |                   |
| (c) | communicate with my<br>teachers about how I am<br>doing in school. | 53%                             | 39%                         | 0%              | 0%                   | 8%                       | 36                |
|     | My parents/guardians or<br>other family members help               | 19                              | 10                          | 3               | 2                    | 2                        |                   |
| d)  | me with my homework if I ask.                                      | 53%                             | 28%                         | 8%              | 6%                   | 6%                       | 36                |
|     | My parents/guardians parti   | -                               |                             |                 |                      |                          |                   |
|     | My parents/guardians ask me  | -                               |                             | 67%             |                      | 25% 6% (                 | N=36)             |
|     | .,,,.  |                                 | with me.                    | 28%             | 50%                  | <mark>6% 11% 6% (</mark> | N=36)             |
|     |  |                                 |                             |                 |                      |                          |                   |
|     | My parents/guardians comm<br>about l                               | unicate with r<br>how I am doin | ny teachers<br>g in school. | 53%             | 3                    | 9% 8% (                  | N=36)             |
|     | about I<br>My parents/guardians or other                           | how I am doin                   | g in school.<br>ers help me | 53%             | 3                    |                          | N=36)<br>N=36)    |
|     | about I<br>My parents/guardians or other                           | how I am doin<br>family memb    | g in school.<br>ers help me |                 |                      |                          |                   |
|     | about I<br>My parents/guardians or other                           | how I am doin<br>family memb    | g in school.<br>ers help me | 53%             |                      |                          | N=36)             |

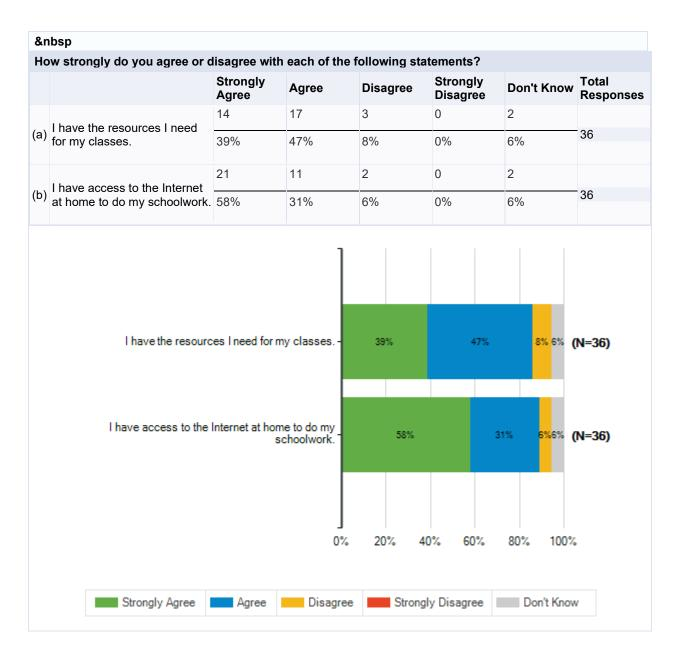
| Ho  | w strongly do you agree or d                              | isagree witl      | h each of th | e following sta | atements?            |            |                    |
|-----|---|-------------------|--------------|-----------------|----------------------|------------|--------------------|
|     |   | Strongly<br>Agree | Agree        | Disagree        | Strongly<br>Disagree | Don't Know | Total<br>Responses |
|     |   | 18                | 8            | 3               | 3                    | 2          |                    |
| (a) | l feel safe at school.                                    | 53%               | 24%          | 9%              | 9%                   | 6%         | 34                 |
|     | I am aware of safety procedures at this school,           | 20                | 13           | 1               | 0                    | 1          |                    |
| (b) | such as evacuate, hold,<br>shelter, lockout or lockdown.  | 57%               | 37%          | 3%              | 0%                   | 3%         | 35                 |
|     |   | 14                | 12           | 3               | 2                    | 4          |                    |
| (c) | Discipline is enforced fairly for all students at school. | 40%               | 34%          | 9%              | 6%                   | 11%        | 35                 |
|     | I know what will bannon if I                              | 21                | 10           | 0               | 1                    | 2          |                    |
| (d) | I know what will happen if I break school rules.          | 62%               | 29%          | 0%              | 3%                   | 6%         | 34                 |
|     | I am not being bullied at this                            | 11                | 12           | 8               | 2                    | 2          |                    |
| (e) | I am not being bullied at this school.                    | 31%               | 34%          | 23%             | 6%                   | 6%         | 35                 |
|     | I have not seen alcohol<br>and/or drugs at this school.   | 23                | 8            | 1               | 1                    | 2          |                    |
| (f) |   | 66%               | 23%          | 3%              | 3%                   | 6%         | 35                 |
|     |   | 20                | 10           | 1               | 1                    | 3          |                    |
| (g) | I have not seen weapons in this school.                   | 57%               | 29%          | 3%              | 3%                   | 9%         | 35                 |
|     | I have not seen students                                  | 20                | 11           | 0               | 0                    | 4          |                    |
| (h) | vaping in this school.                                    | 57%               | 31%          | 0%              | 0%                   | 11%        | 35                 |
|     |   | 22                | 10           | 1               | 0                    | 2          |                    |
| (i) | I respect the teachers at this school.                    | 63%               | 29%          | 3%              | 0%                   | 6%         | 35                 |
|     | I feel that other students are                            | 14                | 13           | 3               | 2                    | 2          |                    |
| (j) | friendly at this school.                                  | 41%               | 38%          | 9%              | 6%                   | 6%         | 34                 |
|     | I believe racial tension is not                           | 14                | 7            | 4               | 5                    | 5          |                    |
| (K) | a major problem at my<br>school.                          | 40%               | 20%          | 11%             | 14%                  | 14%        | 35                 |
|     | I believe cultural tension is                             | 13                | 9            | 5               | 3                    | 4          |                    |
| (I) | not a major problem at my school.                         | 38%               | 26%          | 15%             | 9%                   | 12%        | 34                 |
|     | I believe Lamar CISD holds                                | 15                | 12           | 2               | 1                    | 5          |                    |
| m)  | students to a high standard of behavior.                  | 43%               | 34%          | 6%              | 3%                   | 14%        | 35                 |

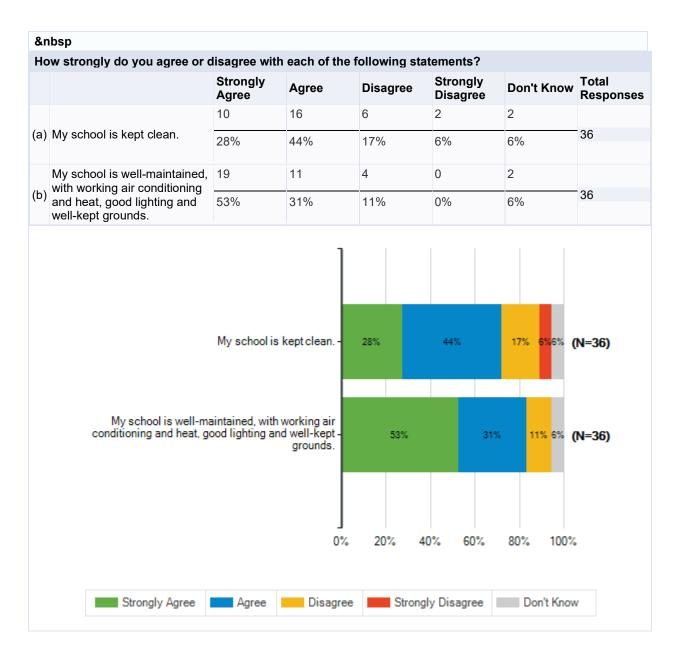


|     | llying  |                                  |   |                |                      |                                 |                    |
|-----|---|----------------------------------|---|----------------|----------------------|---------------------------------|--------------------|
|     |   | Strongly<br>Agree                | Agree   | Disagree       | Strongly<br>Disagree | Don't Know                      | Total<br>Responses |
|     | If I tell a teacher or other adult that someone is bullying me, | 16                               | 11  | 2              | 3                    | 4                               |                    |
| (a) | that person will do something<br>to help.                       | 44%                              | 31%   | 6%             | 8%                   | 11%                             | 36                 |
|     | Studente here make it aleer                                     | 10                               | 5   | 13             | 3                    | 4                               |                    |
| (b) | Students here make it clear that bullying is not tolerated.     | 29%                              | 14%   | 37%            | 9%                   | 11%                             | 35                 |
|     | Teachers here make it clear                                     | 22                               | 9   | 0              | 2                    | 3                               |                    |
| (c) | that bullying is not tolerated.                                 | 61%                              | 25%   | 0%             | 6%                   | 8%                              | 36                 |
|     | If I tell a teacher or ot<br>bullying me, that person v         |                                  |   | 44%            | 31%                  | <mark>6% 8%</mark> 11% <b>(</b> | N=36)              |
|     | bullying me, that person v                                      | will do somet                    | hing to help. <sup>-</sup>  | 44%            | 31%                  | <mark>6% 8%</mark> 11% <b>(</b> | N=36)              |
|     |   | will do somet                    | hing to help. <sup>-</sup>  | 44%<br>29% 143 |                      |                                 | N=36)<br>N=35)     |
|     | bullying me, that person v                                      | will do somet<br>t clear that bu | hing to help. <sup>-</sup><br>Illying is not<br>tolerated. <sup>-</sup> |                | % 37%                | 9% 11% (                        | -                  |
|     | bullying me, that person v<br>Students here make it             | will do somet<br>t clear that bu | hing to help.<br>Illying is not<br>tolerated.                           | 29% 149        | % 37%                | 9% 11% (                        | N=35)              |
|     | bullying me, that person v<br>Students here make it             | will do somet<br>t clear that bu | hing to help.<br>Illying is not<br>tolerated.                           | 29% 149<br>61% | % 37%                | 9% 11% (                        | N=35)<br>N=36)     |





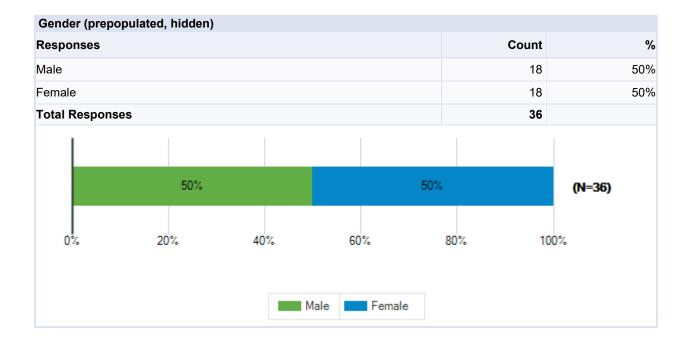


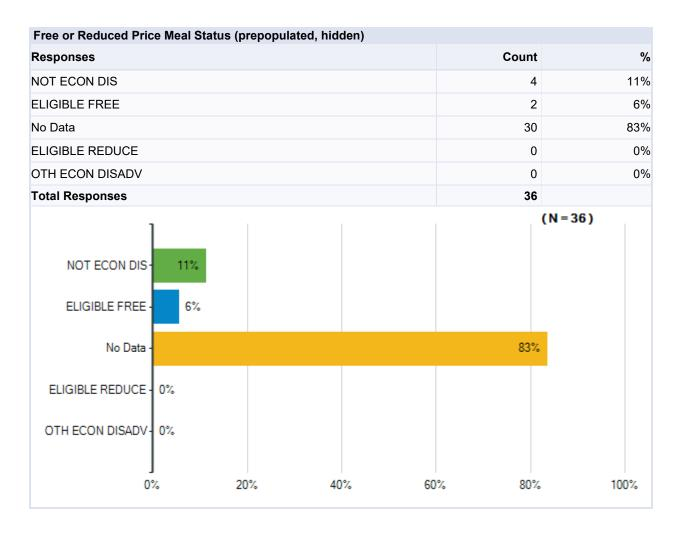


|     |  | Strongly<br>Agree  | Agree  | Disagree              | Strongly<br>Disagree               | Don't Know              | Total<br>Responses         |
|-----|--|--|--|-----------------------|------------------------------------|-------------------------|----------------------------|
|     | All students have equitable                                    | 11   | 11   | 2                     | 0                                  | 12                      |                            |
| a)  | access and opportunity to succeed.                             | 31%  | 31%  | 6%                    | 0%                                 | 33%                     | 36                         |
|     | The district distributes                                       | 8  | 13   | 0                     | 1                                  | 14                      |                            |
| (b) | resources equitably to all schools in the district.            | 22%  | 36%  | 0%                    | 3%                                 | 39%                     | 36                         |
|     | The campus equitably   | 12   | 11   | 0                     | 1                                  | 12                      |                            |
| (c) | represents students and<br>families of diverse<br>backgrounds. | 33%  | 31%  | 0%                    | 3%                                 | 33%                     | 36                         |
|     |  | 8  | 12   | 2                     | 2                                  | 12                      |                            |
| (d) | Curriculum materials are culturally diverse.                   | 22%  | 33%  | 6%                    | 6%                                 | 33%                     | 36                         |
|     | All students have equitable                                    | access and o   | pportunity to  | 31%                   | 31% 6%                             | 33% (                   | (N=36)                     |
|     | All students have equitable                                    | access and o   |  | 31%                   | 31% 6%                             | 33% (                   | (N=36)                     |
|     | All students have equitable<br>The district distribute         | s resources ed   | succeed.   |                       | 31% 6%<br>36%                      |                         | (N=36)<br>(N=36)           |
|     |  | s resources ed   | succeed.   |                       | -                                  |                         |                            |
|     |  | s resources eo<br>schools in<br>sents students                 | uitably to all<br>the district.  |                       | -                                  | 39% (                   |                            |
|     | The district distribute  | s resources ec<br>schools ir<br>sents students<br>of diverse b | succeed.<br>nuitably to all<br>the district.<br>and families<br>ackgrounds.                  | 22% :<br>33%          | 36%                                | 39% (<br>33% (          | N=36)                      |
|     | The district distribute<br>The campus equitably repres         | s resources ec<br>schools ir<br>sents students<br>of diverse b | succeed.<br>nuitably to all<br>the district.<br>and families<br>ackgrounds.                  | 22% :<br>33%          | 36%<br>31%                         | 39% (<br>33% (          | (N=36)<br>(N=36)           |
|     | The district distribute<br>The campus equitably repres         | s resources ec<br>schools ir<br>sents students<br>of diverse b | succeed.<br>nuitably to all<br>the district.<br>and families<br>ackgrounds.<br>rally diverse | 22% :<br>33%<br>22% 3 | 36%<br>31%<br>3% <mark>6%6%</mark> | 39% (<br>33% (<br>33% ( | (N=36)<br>(N=36)<br>(N=36) |
|     | The district distribute<br>The campus equitably repres         | s resources ec<br>schools ir<br>sents students<br>of diverse b | succeed.<br>nuitably to all<br>the district.<br>and families<br>ackgrounds.                  | 22% :<br>33%<br>22% 3 | 36%<br>31%                         | 39% (<br>33% (          | (N=36)<br>(N=36)<br>(N=36) |

| ٢h  | inking about your school, ho  | w stronaly                      | do vou agree                   | e or disagree | with each of t       | he following s | statement        |
|-----|---|---------------------------------|--------------------------------|---------------|----------------------|----------------|------------------|
|     |   | Strongly<br>Agree               | Agree                          | Disagree      | Strongly<br>Disagree | Don't Know     | Total<br>Respons |
|     | School leaders and staff at   | 19                              | 10                             | 0             | 1                    | 6              |                  |
| a)  | my school are welcoming to families of all cultures.                        | 53%                             | 28%                            | 0%            | 3%                   | 17%            | 36               |
|     | School leaders and staff at   | 19                              | 10                             | 0             | 0                    | 7              |                  |
| (b) | my school are welcoming to families of all economic backgrounds.            | 53%                             | 28%                            | 0%            | 0%                   | 19%            | 36               |
|     | School leaders and staff at   | 18                              | 10                             | 1             | 0                    | 7              |                  |
| (c) | my school are welcoming to families of all races/ethnicities.               | 50%                             | 28%                            | 3%            | 0%                   | 19%            | 36               |
|     | School leaders and staff at   | 18                              | 10                             | 0             | 1                    | 7              |                  |
| (d) | my school are welcoming to families of all religions.                       | 50%                             | 28%                            | 0%            | 3%                   | 19%            | 36               |
|     | School leaders and staff at   | 16                              | 9                              | 1             | 0                    | 10             |                  |
| (e) | my school are welcoming to families who speak languages other than English. | 44%                             | 25%                            | 3%            | 0%                   | 28%            | 36               |
|     | School leaders and staff at my  |                                 | velcoming to<br>all cultures.  | 53%           | 28%                  | 17%            | N=36)            |
|     | School leaders and staff at my<br>families of al                            |                                 |                                | 53%           | 28%                  | 19% (          | N=36)            |
|     | School leaders and staff at my famili                                       | school are w<br>es of all races | velcoming to<br>velchnicities. | 50%           | 28%                  | 19% (          | N=36)            |
|     | School leaders and staff at my  | school are w<br>families of a   | velcoming to<br>all religions. | 50%           | 28%                  | 19% (          | N=36)            |
|     | School leaders and staff at my<br>families who speak lang                   | school are w<br>uages other th  | velcoming to<br>han English.   | 44%           | 25%                  | 28% (          | N=36)            |
|     |   |                                 | [                              |               |                      |                |                  |
|     |   |                                 | 0%                             | s 20% 4       | 40% 60%              | 80% 100%       | •                |
|     |   |                                 |                                |               |                      |                |                  |

| Resp | onses     |  |   | Count          | %      |
|------|-----------|--|---|----------------|--------|
| 5    |           |  |   | 36             | 100%   |
| 6    |           |  |   | 0              | 0%     |
|      |           |  |   | 0              | 0%     |
|      |           |  |   | 0              | 0%     |
|      |           |  | 0 | 0%             |        |
| 0    |           |  | 0 | 0%             |        |
| 1    |           |  | 0 | 0%             |        |
| 2    | <b>D</b>  |  |   | 0<br><b>36</b> | 0%     |
| otai | Responses |  |   | 30             | (N=36) |
| -    |           |  |   |                |        |
| 5-   |           |  |   |                | 100%   |
| 6 -  | 0%        |  |   |                |        |
| 7 -  | 0%        |  |   |                |        |
| 8-   | 0%        |  |   |                |        |
| 9 -  | 0%        |  |   |                |        |
| 10 - | 0%        |  |   |                |        |
| 11 - | 0%        |  |   |                |        |
| 12 - | 0%        |  |   |                |        |
| 12   |           |  |   |                |        |

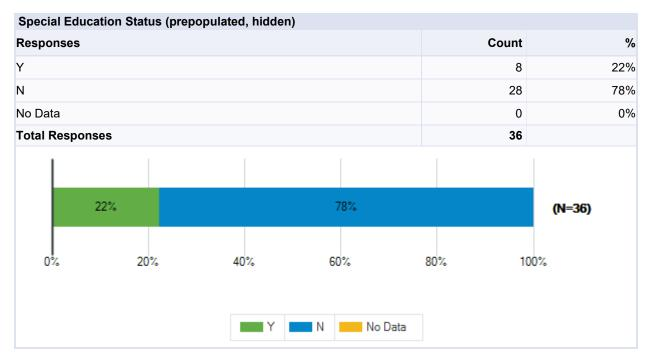


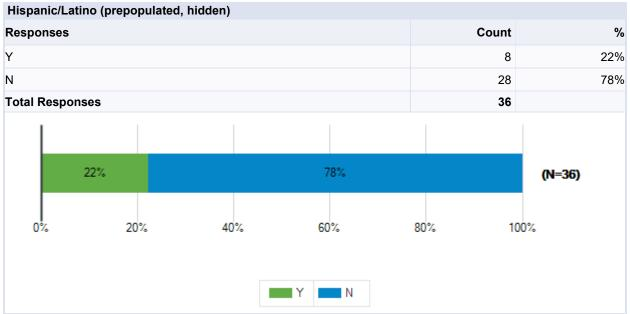


| Language Spoken at Home(prepopulated, hidden) |       |     |
|---|-------|-----|
| Responses                                     | Count | %   |
| AFRIKAANS                                     | 0     | 0%  |
| AKAN  | 0     | 0%  |
| ALBANIAN, TOSK                                | 0     | 0%  |
| AMHARIC                                       | 0     | 0%  |
| ARABIC  | 0     | 0%  |
| BALINESE                                      | 0     | 0%  |
| BENGALI                                       | 0     | 0%  |
| BOSNIAN                                       | 0     | 0%  |
| BURMESE                                       | 0     | 0%  |
| CAMBODIAN                                     | 0     | 0%  |
| CANTONESE                                     | 0     | 0%  |
| CEBUANO                                       | 0     | 0%  |
| CHAOCHOW/TEOCHIU                              | 0     | 0%  |
| CHINESE                                       | 0     | 0%  |
| CROATIAN                                      | 0     | 0%  |
| CROW  | 0     | 0%  |
| CZECH   | 0     | 0%  |
| EFIK  | 0     | 0%  |
| ENGLISH                                       | 34    | 94% |
| ESKIMO  | 0     | 0%  |
| ESTONIAN                                      | 0     | 0%  |
| ETHIOPIC                                      | 0     | 0%  |
| EWE   | 0     | 0%  |
| FARSI   | 0     | 0%  |
| FINNISH                                       | 0     | 0%  |
| FRENCH  | 0     | 0%  |
| FUKIEN/HOKKIEN                                | 0     | 0%  |
| GERMAN  | 0     | 0%  |
| GUJARATI                                      | 0     | 0%  |
| HAINANESE                                     | 0     | 0%  |
| HAITIAN-CREOLE                                | 0     | 0%  |
| НАККА   | 0     | 0%  |
| HAUSA   | 0     | 0%  |
| HEBREW  | 0     | 0%  |
| HINDI   | 0     | 0%  |
| HUNGARIAN                                     | 0     | 0%  |
| IBO/IGBO                                      | 0     | 0%  |
| ILONGGO                                       | 0     | 0%  |

| 22-23 Climate Survey      |   |    |
|---------------------------|---|----|
| INDONESIAN                | 0 | 0% |
| ITALIAN                   | 0 | 0% |
| JAPANESE                  | 0 | 0% |
| KACHE                     | 0 | 0% |
| KONKANI                   | 0 | 0% |
| KOREAN                    | 0 | 0% |
| KRIO                      | 0 | 0% |
| KURDISH                   | 0 | 0% |
| LAOTIAN                   | 0 | 0% |
| LINGALA                   | 0 | 0% |
| LITHUANIAN                | 0 | 0% |
| LUGANDA                   | 0 | 0% |
| MALAY                     | 0 | 0% |
| MALAYALAM                 | 0 | 0% |
| MANDARIN                  | 0 | 0% |
| MANDE                     | 0 | 0% |
| MARATHI                   | 0 | 0% |
| NATIVE AMERICAN LANGUAGES | 0 | 0% |
| NEPALI                    | 0 | 0% |
| NORWEGIAN                 | 0 | 0% |
| No Data                   | 0 | 0% |
| ORIYA                     | 0 | 0% |
| OTHER LANGUAGES           | 0 | 0% |
| PANJABI                   | 0 | 0% |
| PASHTO                    | 0 | 0% |
| PILIPINO                  | 0 | 0% |
| POLISH                    | 0 | 0% |
| PORTUGUESE                | 0 | 0% |
| RUSSIAN                   | 0 | 0% |
| SAMOAN                    | 0 | 0% |
| SERBIAN                   | 0 | 0% |
| SHANGHAI                  | 0 | 0% |
| SHONA                     | 0 | 0% |
| SIKKIMESE                 | 0 | 0% |
| SINDHI                    | 0 | 0% |
| SINHALESE                 | 0 | 0% |
| SOMALI                    | 0 | 0% |
| SOTHO                     | 0 | 0% |
| SPANISH                   | 1 | 3% |
| SWAHILI                   | 0 | 0% |
| SWEDISH                   | 0 | 0% |

| TAIWANESE/FORMOSAN/MIN NAN | 0  | 0% |
|----------------------------|----|----|
| TAMIL                      | 0  | 0% |
| TELUGU                     | 0  | 0% |
| THAI                       | 0  | 0% |
| TIBETAN                    | 0  | 0% |
| TIGRINYA                   | 0  | 0% |
| TIWA                       | 0  | 0% |
| TURKISH                    | 0  | 0% |
| UKRAINIAN                  | 0  | 0% |
| URDU                       | 1  | 3% |
| VIETNAMESE                 | 0  | 0% |
| YORUBA                     | 0  | 0% |
| Total Responses            | 36 |    |





| Race/Ethnicity (prepopulated, hidden)   |       |                      |
|---|-------|----------------------|
| Responses   | Count | %                    |
| White   | 19    | 53%                  |
| Asian   | 4     | 11%                  |
| American Indian or Alaskan Native   | 1     | 3%                   |
| Black or African American   | 11    | 31%                  |
| Native Hawaiian or Other Pacific Islander   | 1     | 3%                   |
| Total Responses   | 36    |                      |
| White - 53%<br>Asian - 11%<br>American Indian or Alaskan Native - 3%<br>Black or African American - 31%<br>Native Hawaiian or Other Pacific Islander - 3%<br>0% 20% 40% |       | (N = 36)<br>80% 100% |

